Route from Nishi-Waseda (西早稲田) Station (Tokyo Metro Fuku-Toshin (副都心) Line) to Waseda University Conference Center.

Waseda University access pages:

(English) https://www.waseda.jp/top/en/access/waseda-campus (Japanese) https://www.waseda.jp/top/access/waseda-campus

You can either take a bus (Instruction 1. By bus) or walk to Conference Center (Instruction 2. On foot)

1. By bus (Bus No. 早 77) from "Gakushuin-Joshi-Daigaku" bus stop to Conference Center





② Take "早 77" bus to "Nishi-Waseda" (the 2nd stop).

Pay 210 yen (by cash) or use Suica or Pasmo IC card when you get on the bus (206 yen).

There are buses approximately every 13-15 minutes on weekdays and 20 minutes on weekends.

The journey takes about 5 minutes.

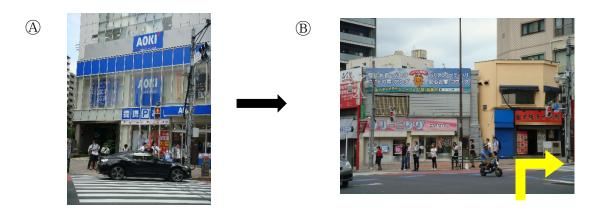


- ③ When you get off the bus at "Nishi-Waseda" bus stop, walk to the traffic lights in the direction that the bus is going.
- 4 For further directions see \bigstar on the next page:

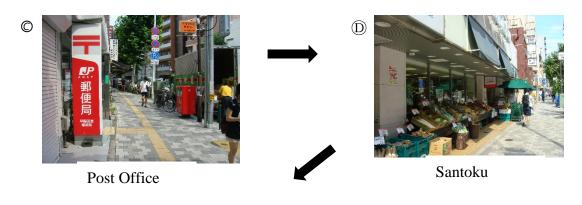
2. On foot from Nishi-Waseda Station to Conference Center (approximately 15 minutes)

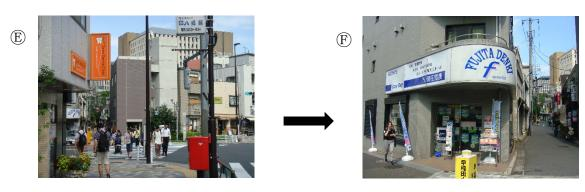
- ① If you use Exit 1, turn <u>right</u> at street level.
- ① If you use Exit 2, turn <u>left</u> at street level.

2 Walk north to the main junction (the 2nd traffic lights). There is a clothing store called "AOKI" (A at the traffic lights corner. Cross to the north side of the traffic lights junction and turn right (in front of (B)).



③ Walk along the street for about 5-6 minutes, pass the post office © and supermarket "Santoku" . There is a traffic lights junction 2-3 minutes beyond "Santoku".



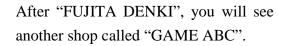


*

4 Cross the road at the traffic lights E. Turn left and walk past "FUJITA DENKI" F.



Turn right on to diagonal side street and walk down street for about 3-4 minutes.







Conference Center

View as walk down street.

The entrance to the Conference Center is on your left.



